# BBA 3<sup>RD</sup> YEAR (V-SEMESTER )

# PRODUCTION AND MATERIALS MANAGEMENT

# **SUBJECT CODE: 18UAD8**

# UNIT-I

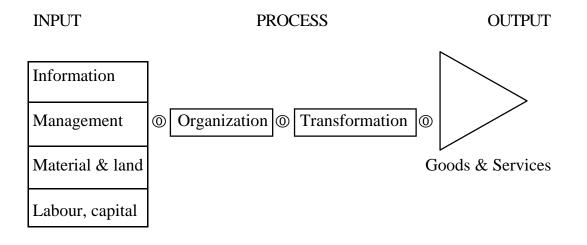
# ROLE AND SCOPE OF PRODUCTION MANAGEMENT, CONCEPT OF PRODUCTION MANAGEMENT

## **MEANING OF PRODUCTION**

Production is an intentional act of producing something in an organized manner. It is the fabrication of a physical object through he use of men, material and some function which has some utility e.g. repair of an automobile, legal advice to a client, banks, hotels, transport companies etc.

Thus irrespective of the nature of organization, production is some act of transformation, i.e. inputs are processed and transformed into some output. The main inputs are information, management, material, land, labour and capital. Fig. shown below explains the production process of an organization.

## **PRODUCTION PROCESS SYSTEM**



#### Labour, capital

Thus the basis of Production is the transformation of inputs into goods and services. The main objectives of a production process are :

- (i) optimum use of resources at optimum cost.
- (ii) manufacture of the desired quality and quantity of goods and services.

### **Meaning of Production Management**

Production management is a branch of management which is related to the production function. Production may be referred to as the process concerned with the conversion inputs (raw materials, machinery, information, manpower, and other factors of production) into output (semi finished and finished goods and services) with the help of certain processes (planning, scheduling and controlling etc.) while management is the process of exploitation of these factors of production in order to achieve the desired results. Thus production management is the management which by scientific planning and regulation sets into motion the part of an enterprise to which it has been entrusted the task of actual transformation of inputs into output. A few definitions of production management are being reproduced hereunder to understand the meaning of the term clearly :

(i) "Production management then becomes the process of effectively planning and regulating the operations of that part of an enterprise which is responsible for actual transformation of materials into finished products".

The definition seems to be quite incomplete as it ignores the human factors involved in a production process and lays stress only on the materialistic features.

Elwood S. Buffa has defined the term in a broader sense as :

(ii) "Production management deals with decision making related to production process so that the resulting goods or services are produced according to specifications in amounts and by the schedules demanded, and at a minimum cost".

Thus production management is concerned with the decision making regarding the production of goods and services at a minimum cost according to the demands of the customers through the management process of planning, organizing and controlling. In order to attain these objectives, effective planning and control of production activities is very essential. Otherwise, the customers shall remain unsatisfied and ultimately certain-activities may have to be closed.

Production management, thus, is assigned with the following tasks -

- Specifying and accumulating the input resources, i.e., management, men, information, materials, machine and capital.
- (ii) Designing and installing the assembly or conversion process to transform the inputs into output, and
- (iii) Coordinating and operating the production process so that the desired goods and services may be produced efficiently and at a minimum cost.

## SCOPE OF PRODUCTION MANAGEMENT

Production management is mainly associated with the factory management crept with the development of factory system. Before the evolution of factory system, manufacturing activities were carried on by single person that posed no or very insignificant problem of production and therefore question of production management did not arise. But with the inception of factory system, the situation changed and so many problems of production were begun to creep up and necessity arose to tackle with the problems of quality control, layout facilities, meeting the schedules and organization of production activities. Thus the scope of production management began to develop. In early stage, the stress was on controlling the labour costs because labour cost was the major element of the total cost of production. With the continuing development of factory system, the trend towards mechanization and automation developed and it resulted in the increased costs of indirect labour higher than the direct labour costs. So concerns found it difficult to run the business in these circumstances and evolved many controlling devices to regulate the cost of production. They had developed devices like designing and packing of products, indirect labour cost control, production & inventory control and quality control.

Since the level of production has increased tremendously, so many other production problems have been added to its scope. In the present era of intense competition, the scope of production management is very wide. The production department in an enterprise is not only concerned with the full exploitation of production facilities but also the human factor that indirectly affects the production, utilization of latest techniques of production and the production of quality goods to the satisfaction of customers of the product.

The various activities that form scope of production function can be studied in the following broad areas –

*1. Product Selection and Design :* The product mix makes the production system either efficient or inefficient. Choosing the right products, keeping

the mission and overall objectives of the organization in mind is the key to success. Design of the product, which gives it enough functional and aesthetic value, is of paramount importance. It is the design of the product which makes the organization competitive or noncompetitive. Value engineering does help to retain enough features, while eliminating the unnecessary ones.

- 2. Activities Relating to Production System Designing : Decision related to the production system design is one of the most important activity of the production management. This activity is related to production engineering and includes problems regarding design of tools and jigs, the design, development and installation of equipment and the selection of the optimum size of the firm. All these areas require the technical expertise on the part of the production manager and his staff.
- *Facilities Location:* The selection of an optimum plant location very much depends upon the decision taken regarding production engineering. A wrong decision may prove disastrous. Location should as far as possible cut down the production and distribution cost. There are diverse factors to be considered for selecting the location of a plant.
- 4. Method Study : The next decision regarding production system design concerns the use of those techniques which are concerned with work environment and work measurement. Standard methods should be devised for performing the repetitive functions efficiently. Unnecessary movements should be eliminated and suitable positioning of the workers for different processes should be developed. Such methods should be

devised with the help of time study and motion study. The workers should be trained accordingly.

- 5. Facilities Layout and Materials Handling : Plant layout deals with the arrangements of machines and plant facilities. The machines should be so arranged that the flow of production remains smooth. There should not be overlapping, duplication or interruption in production flow. Product layout, where machines are arranged in a sequence required for the processing of a particular product, and process layout, where machines performing the similar processes are grouped together are two popular methods of layout. The departments are laid out in such a way that the cost of material handling is reduced. There should be proper choice of materials handling equipment. These days, computer software is available for planning the process layout (e.g. CRAFT, CORELAP etc.). Group Technology (G.T.), Cellular Manufacturing Systems (CMS) and Flexible Manufacturing Systems (FMS) have made our concepts of layout planning undergo a tremendous change.
- 6. *Capacity Planning :* This deals with the procurement of productive resources. Capacity refers to a level of output of the conversion process over a period of time. Full capacity indicates maximum level of output. Capacity is planned for short-term as well as for long term. Process industries pose challenging problems in capacity planning, requiring in the long run, expansion and contraction of major facilities in the conversion process. Some tools that help us in capacity planning are marginal costing (Break Even Analysis), learning curves, linear programming, and decision trees.

7. *Production Planning :* The decisions in production planning include preparation of short-term production schedules, plan for maintaining the records of raw materials, finished and semi-finished stock, specifying how the production resources of the concern are to be employed over some future time in response to the predicted demand for products and services. Production planning takes a given product or line of products and organizes in advance the manpower, materials, machines and money required for a predetermined output in a given period of time.

Thus, production planning is a management technique which attempts to gain the best utilization of a firm's manufacturing facilities. It is gained by the integration and coordination of the manpower, machines, materials and plant services employed in the manufacturing cycle.

8 *Production control :* After planning, the next managerial production function is to control the production according to the production plans because production plans cannot be activated unless they are properly guided and controlled. For this purpose, production manager has to regulate work assignment, review work process, check and remove discrepancies, if any, in the actual and planned performances.

According to Soriegel and Lansburgh "Production control is the process of planning production in advance of operations; establishing the exact route of each individual item, part or assembly; setting, starting and finishing dates for each important item, assembly and the finished products; and releasing the necessary orders as well as initiating the required follow-up to effect the smooth functioning of the enterprise". Thus production control involves the following stages :

- (i) Planning setting targets of production.
- (ii) Routing to decide the route or flow-of production activity.
- (iii) Dispatching to issue materials and authorizations for the use of machines and plant services.
- (iv) Follow-up it compares the actual production with the targeted production. Deviations are found out and corrected and reasons are investigated.
- 9. *Inventory Control* : Inventory control deals with the control over rawmaterials, work-in-progress, finished products, stores, supplies, tools, and so is included in production management.

The raw materials, supplies etc. should be purchased at right time, of right quality, in right quantity, from right source and at right price. This five 'R's consideration enables the scientific purchases.

Store-keeping is also an important aspect of inventory control. The raw materials, work-in-progress, finished goods, supplies, tools etc. should be stored efficiently. The different levels of inventory should be managed properly and the issue of materials to departments should be made promptly and effectively. Proper records should also be kept for various items of inventory control.

The production manager has to look after the inventory control activities at three levels –

 (i) Control of inventories such as raw materials, purchased parts, finished goods and supplies through the inventory control technique;

- (ii) Control of flow of materials into the plants through the technique of judicious purchasing;
- (iii) Control of work-in-progress through production control.
- 10. *Quality control :* The other important decision taken by the production manager concerns quality control. Product quality refers to the composite product characteristics of engineering and manufacturing that determines the degree to which the product in use will meet the expectations of the customers. Quality control can be ensured through the techniques of inspection and statistical quality control.
- 11. Maintenance and Replacement : In this we cover preventive methods to avoid machine break-downs, maintenance, policies regarding repair and replacement decisions. Maintenance manpower is to be scheduled and repair jobs are to be sequenced. There are some preventive replacements also. Machine condition is to be constantly monitored. Effective maintenance is a crucial problem for India which can help better capacity utilization and make operations systems productive enough.
- 12. Cost Reduction and Control : Cost reduction ultimately improves productivity. The industry becomes competitive. Essentially cost reduction and cost elimination are productivity techniques. Value engineering, budgetary control, standard costing, cost control of labour and materials etc. help to keep costs optimal.

All Production decisions are subject to control measures, after receiving proper feed-back. Control function is exercised over the quantity to be

produced, quality expected, time needed, inventory consumed & carried and costs incurred. Control system is designed after due cost benefit analysis. Controls should be selective. A self-controlling cybernetic system though preferable is not possible in all complex industries.

Environmental changes ultimately affect all the systems of the organization. A dynamic environment makes it compulsory to adapt the production system to the changes in technology and other factors of the environment. Product mix, composition of products, introduction of new products, changing the layout system is some of the representative decisions which respond to environmental feedback.

Apart from these factors, the production system designer should pay full attention to two other important problems, viz. (i) human factor, i.e., the impact of production systems on the workers operating it and (ii) research and development activities. These two problems have a vital impact on production system designing.

#### **Brief History of Production Management**

If we assess the past, covering a period of 200 years after Adam Smith, it can be observed that total production capacity as well as productivity have expanded considerably. Production Management has become an empirical applied science. Undoubtedly, during this period, we have responded to the expansion of markets and large scale business units by using the concepts of division of labour and progressive mechanisation in order to achieve economies of large scale production. The history of production management can be studied as under :

## **Individual Efficiency**

Fredric W. Taylor studied the simple output-to-time relationship for manual labour such as brick-laying. This formed the precursor of the present day 'time-study'. Around the same time, Frank Gilberth and his learned wife Lillian Gilberth examined the motions of the limbs of the workers (such as the hands, legs, eyes, etc.) in performing the jobs, and tried to standardize these motions into certain categories and utilize the classification to arrive at standards for time required to perform a given job. This was the precursor to the present day 'motion study'. Although, to this day Gilberth's classification of movements is used extensively, there have been various modifications and newer classifications.

## **Collective Efficiency**

So far the focus was on controlling the work-output of the manual labourer or the machine operator. The primary objective of production management was that of efficiency-efficiency of the individual operator. The aspects of collective efficiency came into being later, expressed through the efforts of scientists such as Gantt who shifted the attention to scheduling of the operations. (Even now, we use the Gantt Charts in operations scheduling). The considerations of efficiency in the use of materials followed later. It was almost 1930, before a basic inventory model was presented by F. W. Harris.

## **Quality Control**

After the progress of application of scientific principles to the manufacturing aspects, thought progressed to control over the quality of the finished material itself. So far, the focus was on the quantitative aspects; now it shifted to the

quality aspects. 'Quality', which is an important customer service objective, came to be recognized for scientific analysis. The analysis of productive systems, therefore, now also included the 'effectiveness' in addition to efficiency. In 1931, Walter Shewart came up with his theory regarding Control Charts for quality or what is known as 'process control'. These charts suggested a simple graphical methodology to monitor the quality characteristics of the output and to control it by exercising control over the process. In 1935, H.F., Dodge, and H.G. Romig came up with the application of statistical principles to the acceptance and/or rejection of the consignments supplied by the suppliers to exercise control over the quality. This field, which has developed over the years, is now known as 'acceptance sampling'.

#### **Effectiveness as a Function of Internal Climate**

In addition to effectiveness for the customer, the concept of effectiveness as a function of internal climate dawned on management scientists through the Hawthorne experiments which actually had the purpose of increasing the efficiency of the individual worker. These experiments showed that worker efficiency went up when the intensity of illumination was gradually increased, and even when the intensity of illumination was gradually decreased, the worker efficiency still kept rising. This puzzle could be explained only through the angle of human psychology; the very fact that somebody cared, mattered much to the workers who gave increased output. Till now; it was Taylor's theory of elementalization of task and thus the specialization in one task which found much use in Henry Ford's Assembly Line.

#### **Advent of Operations Research Techniques**

The application of scientific techniques in management really received a big

boost during the World War II period when the field of Operations Research came into being. During this war, the Allied Force took the help of statisticians, scientists, engineers, etc. to analyze and answer, questions such as : What is the optimum way of mining the harbours of the areas occupied by the Japanese? What should be the optimum size of the fleet of the supply ships, taking into account the costs of loss due to enemy attack and the costs of employing the defence fleet? Such research about the military operations was termed as Operations Research. After World War II, this field was further investigated and developed by academic institutions; and today, it has become one of the very important fields of management theory. Various techniques such as Linear Programming, Mathematical Programming, Game Theory, Queuing Theory, etc. developed by people such as George Dantzig. A. Charnes, W. W. Cooper, etc. have become indispensable tools for management decision-making today.

#### **The Computer Era**

After the breakthrough made by Operations Research, another marvel came into being the Computer. Around 1955, IBM developed the digital computer and made it available later on a large-scale basis. This made possible the complex and repeated computations involved in various Operations Research and other Management Science techniques, and definitely added to the spread of the use of Management Science concepts and techniques in all fields of decisionmaking.

## The Production and Operations Management Scenario Today

More importantly, the long experience of industrial life, the growth of technology and the rapidly growing availability of its benefits, have all been changing the value systems all over the world. The concepts of 'quality of life', whether expressed explicitly or otherwise, have gained solid ground. The demand for 'service' or the 'state' utility is fast catching up with the demand for 'form' utility. Services are becoming as important, if not more, as the availability of physical products. The demand for 'variety' in products and services is on the increase. The concepts of 'customer' and 'customer orientation' are very vital today, as also the definition of the word 'customer' itself. The producing workers themselves are a part of the 'customers'. There is great pressure every where to enhance the quality of life in general. If in the developed countries there is an increased demand for 'flexi-time' (flexible times of working), in India we have already witnessed the shortening of the traditional six-day week to a five-day week in even traditional organizations such as the Central Government and State Governments. (Of course, the total time of working has remained the same.) In addition to all this, there is the increasing complexity of the space-age economies, the socio-techno-economic scene and the problem of depleting resources.

Such a complex scenario needs freedom from compartmentalized thinking and an integrated consideration of the various factors that impinge on the production and operations management system. It needs to introduce fresh variables, e.g. that of safety in the external and internal environment and an added emphasis on maintenance. These are the challenges of the production and operations management discipline.

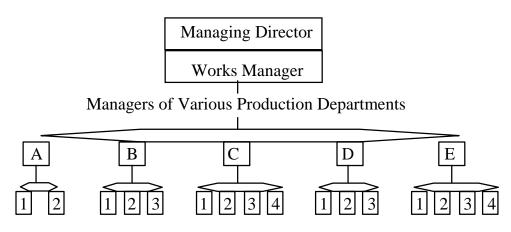
## **Production Administration**

Production is a succession of work elements applied to natural materials with the purpose of transforming these into desired goods and services for the satisfaction of human wants. Thus modem production phenomenon is an evolution and production administration deals with planning and control of various operations and components associated with production process. However there are a number of definitions given by different experts of Production administration according to their own experiences. The concept can be explained by the following definitions :

According to Frederick W. Taylor, father of scientific management, "functional management consists of division of management work in such a way that every person below the rank of assistant superintendent has as few responsibilities as possible. If possible the work of each man should be confined to perform a single leading function".

The various departments of Production Administration can be listed as production engineering, production planning and production control.





Sections Headed by Foreman or Superintendents

Many pioneers in the field of management namely Oliver, Sheldon, Gantt etc. limited the scope of production administration to planning and implementation

of work methods and in the opinion of many planning is the primary function of production administration and other functions like production control, progressing etc. comes into existence logically i.e. without planning, there cannot be any activity, no staff will be required and there will be no need of any control.

It is evident from above that in the absence of any clear cut idea about the activities, duties and responsibilities involved in production administration, the term appears to be misleading and confusing. There are different 'opinions about the phenomenon and the rapid industrial development in diversified fields, a single definition is not sufficient to explain the scope and meaning of production administration.

## The Responsibilities of Production Manager

In the present era of cut-throat competition at various stages of operations, an enterprise should produce goods and services keeping into consideration the requirements and satisfaction of the potential customer. The objective should be to produce good at least costs and to the maximum satisfaction of the buyer. To meet this objective the role of Production Manager in an enterprise is most important.

In an organization production manager has to administer a great variety of activities. He assembles appropriate resources and direct the use of these resources, be they people, machines, processing etc. in transforming material and time of people into products and services. Managers also have to respond to other forces from the external environment such as government regulation, labour organization as well as local, regional, national and international

economic conditions. Thus managers have to pay more attention not only to what their customers might buy but also to increasing government regulations and behaviour of consumer and environmental protection groups.

The manager should be able to channelise the production process in a manner which ensures most efficient use of the resources to the best advantage for the enterprise. He is responsible for producing right quantity of material at the right time. He should be able to do something real and constructive about production problems. He should be well conversant with the ways and means to attain the desired goals.

The nature of problems associated in production management are such that the Production Manager should have the capability as well as the aptitude to use qualitative and quantitative methods of analysis to get the desired solutions.

# **TYPES OF PRODUCTION SYSTEMS**

## SYSTEM

A system is a logical arrangement of components designed to achieve particular objectives according to a plan. According to Webster, "System is a regularly interacting inter-dependent group of items forming a unified whole". A system may have many components and variation in one component is likely to affect the other components of the system e.g. change in rate of production will affect inventory, overtime hours etc. Production system is the framework within which the production activities of an organization are carried out. At one end of system are inputs and at the other end output. Input and output are linked by certain processes or operations or activities imparting value to the inputs. These processes, operations or activities may be called production systems. The nature of production system may differ from company to company or from plant to plant in the same firm.

#### **Elements of Production System**

- *Inputs*: Inputs are the physical and human resources utilised in the production process. They consist of raw materials, parts, capital equipments, human efforts etc.
- (ii) Conversion Process : It refers to a series of operations which are performed on materials and parts.

- (iii) Outputs : Outputs are the prodl1;cts or completed parts resulting from the conversion process. Output generates revenue.
- *(iv) Storage :* Storage take place after the receipt of inputs, between one operation and the other and after the output.
- (v) *Transportation* : Inputs are transported from one operation to another in the production process.
- (vi) Information : It provides system control through measurement, comparison, feedback, and corrective action.

## **Types of Production Systems**

There are two main types of production systems : (i) Continuous System (ii) Intermittent System

i) Flow or Continuous System : According to Buffa, "Continuous flow production situations are those where the facilities are standardised as to routings and flow since inputs are standardised. Therefore a standard set of processes and sequences of process can be adopted". Thus continuous or flow production refers to the manufacturing of large quantities of a single or at most a very few varieties of products with a standard set of processes and sequences. The mass production is carried on continuously for stock in anticipation of demand.

## Characteristics :

- (i) The volume of output is generally large (mass production) and goods are produced in anticipation of demand.
- (ii) The product design and the operations sequence are standardised i.e.

identical products are produced.

- (iii) Special purpose automatic machines are used to perform standardised operations.
- (iv) Machine capacities are balanced so that materials are fed at one end of the process and finished product is received at the other end.
- (v) Fixed path materials handling equipment is used due to the predetermined sequence of operations.
- (vi) Product layout designed according to a separate line for each product is considered.

## Merits

- The main advantage of continuous system is that work-in-progress inventory is minimum.
- (ii) The quality of output is kept uniform because each stage develops skill through repetition of work.
- (iii) Any delay at any stage is automatically detected.
- (iv) Handling of materials is reduced due to the set pattern of production line. Mostly the materials are handled through conveyer belts, roller conveyers, pipe lines, overhead cranes etc.
- (v) Control over materials, cost and output is simplified.
- (vi) The work can be done by semi-skilled workers because of their specialization.

*Demerits* : Continuous system, however, is very rigid and if there is a fault in one operation the entire process is disturbed. Due to continuous flow, it

becomes necessary to avoid piling up of work or any blockage on the line. Unless the fault is cleared immediately, it will force the preceding as well as the subsequent stages to be stopped. Moreover, it is essential to maintain standby equipments to meet any breakdowns resulting in production stoppages. Thus investments in machines are fairly high.

#### Continuous production is of the following types :

- (a) Mass Production : Mass production refers to the manufacturing of standardised parts or components on a large scale. Mass production system offers economies of scale as the volume of output is large. Quality of products tends to be uniform and high due to standardisation and mechanisation. In a properly designed and equipped process, individual expertise plays a less prominent role.
- (b) Process Production : Production is carried on continuously through a uniform and standardised sequence of operations. Highly sophisticated and automatic machines are used. Process production is employed in bulk processing of certain materials. The typical processing Industries are fertilizers plants, petrochemical plants and milk dairies which have highly automated systems and sophisticated controls. They are not labourintensive and the worker is just an operator to monitor the system and take corrective steps if called for.

On the basis of the nature of production process, flow production may be classified into *Analytical and Synthetic Production*.

In *Analytical Process* of production, a raw material is broken into different products e.g. crude oil is analysed into gas, naptha, petrol etc. Similarly, coal is processed to obtain coke, coal gas, coal tar etc.

*Synthetic Process* of production involves the mixing of two or more materials to manufacture a product for instance, lauric acid, myristic acid, stearic acid are synthesised to manufacture soap.

(c) Assembly Lines : Assembly line a type of flow production which is developed in the automobile industry in the USA. A manufacturing unit prefers to develop and employ assembly line because it helps to improve the efficiency of production. In an assembly line, each machine must directly receive material from the previous machine and pass it directly to the next machine. Machine and equipment should be arranged in such a manner that every operator has a free and safe access to each machine. Space should be provided for free movement of fork lifts, trucks etc. which deliver materials and collect finished products.

## (ii) Intermittent Production System

According to Buffa, "Intermittent situations are those where the facilities must be flexible enough to handle a variety of products and sizes or where the basic nature of the activity imposes change of important characteristics of the input (e.g. change. in the product design). In instances such as these, no single sequence pattern of operations is appropriate, so the relative location of the operation must be a compromise that is best for all inputs considered together". In the industries following the intermittent production system, some components may be made for inventory but they are combined differently for different customers. The finished product is heterogenous but within a range of standardized options assembled by the producers. Since production is partly for stock and partly for consumer demand, there are problems to be met in scheduling, forecasting, control and coordination.

#### Characteristics :

(i) The flow of production is intermittent, not continuous.

- (ii) The volume of production is generally small.
- (iii) A wide variety of products are produced.
- (iv) General purpose, machines and equipments are used so as to be adaptable to a wide variety of operations.
- (v) No single sequence of operations is used and periodical adjustments are made to suit different jobs or batches.
- (vi) Process layout is most suited.

Intermittent system is much more complex than continuous production because every product has to be treated differently under the constraint of limited resources. Intermittent system can be -effective in situations which satisfy the following conditions :

- (i) The production centres should be located in such a manner so that they can handle a wide range of inputs.
- (ii) Transportation facilities between production centres should be flexible enough to accommodate variety of routes for different inputs.
- (iii) It should be provided with necessary storage facility.

Intermittent Production May be of two types :

*Job Production :* Job or unit production involves the manufacturing of single complete unit with the use of a group of operators and process as per the customer's order. This is a 'special order' type of production. Each job or product is different from the other and no repetition is involved. The product is usually costly and non-standardised. Customers do not make demand for exactly the same product on a continuing basis

and therefore production becomes intermittent. Each product is a class by itself and constitutes a separate job for production process. Ship building, electric power plant, dam construction etc. are common examples of job production.

## Characteristics :

- (i) The product manufactured is custom-made or non-standardised.
- (ii) Volume of output is generally small.
- (iii) Variable path materials handling equipment are used.
- (iv) A wide range of general purpose machines like grinders, drilling, press, shaper etc. is used.

## Merits :

It is flexible and can be adopted easily to changes in product design. A fault in one operation does not result into complete stoppage of the process. Besides it is cost effective and time-effective since the nature of the operations in a group are similar. There is reduced material handling since machines are close in a cell. The waiting period between operations is also reduced. This also results in a reduced work-in-progress inventory.

## Demerits :

Job shop manufacturing is the most complex system of production e.g. in building a ship thousands of individual parts must be fabricated and assembled. A complex schedule of activities is required to ensure smooth flow of work without any bottlenecks. Raw materials and work-in-progress inventories are high due to uneven and irregular flow of work. Work loads are unbalanced, speed of work is slow and unit costs are high. (b) Batch Production : It is defined as "The manufacture of a product in small or large batches or lots at intervals by a series of operations, each operation being carried out on the whole batch before any subsequent operation is performed". The batch production is a mixture of mass production and job production. Under it machines turn out different products at intervals, each product being produced for comparatively short time using mass production methods.

Both job production and batch production are similar in nature, except that in batch production the quantity of product manufactured is comparatively large.

## Demerits :

Work-in-progress inventory is high and large storage space is required. Due to frequent changes in product design no standard sequence of operation can be used. Machine set-ups and tooling arrangements have to be changed frequently. The main problem in batch production is the idle time between one operation and the other. The work has to wait until a particular operation is carried out on the whole batch.

## **Comparison of Different Production Systems**

As we have discussed various systems and sub-systems in detail in the above lines, we can now make a comparative study of them as follows :

*(i) Manufacturing Cost :* Cost of production per unit is lowest in process production while it is highest in job production because large scale continuous production is carried out under process production. Unit cost in mass production is higher than the process production while it is lower than the batch production or job production.

(*ii*) Size and Capital Investment : As stated earlier, the scale of operation is small in job production, medium in batch production, large in mass production and very large in process production. Hence the size of capital investment differs from system to system. Process production calls for the higher investment while mass production requires lesser amount of capital investment. It is lower in case of job production and comparatively higher in batch production.

(iii) *Flexibility in Production :* In case of change in demand of the product, the production facilities may be adjusted very shortly without increasing much expenses under the system of job or batch production. But both the sub-systems of continuous production system i.e., mass production or process production employ single purpose machine in their manufacturing processes. They cannot adjust their production facilities so quickly and easily as is possible in job or batch production where general purpose machines are used.

*(iv) Required Technical Ability :* Both job and batch production require high skilled technical foreman and other executives. But under mass production for process production systems, managerial ability plays an important role because it require higher ability for planning and coordinating several functions in mass and process production than in the case of job and batch production.

(v) Organisational Structure : Mostly functional organisation is adopted in case of job and batch production systems. On the other hand, divisional organisation is preferred in mass and product process production systems due to the greater emphasis for centralisation.

(vi) Job Security : Job and batch systems of production do not provide and type of job security to workers due to their intermittent character. During odd times, workers particularly unskilled workers are thrown out of job. On the

contrary, mass and process production systems provide greater job security to workers because production operations are carried out continuously in anticipation of stable and continuous demand of the product.

(vii) Industrial Application : The application of different systems is suitable in different industries depending upon the nature of work. The mechanism of job production applies in products of construction and manufacturing industries like buildings, bridges, special purpose machines etc. Batch production is mostly used in mechanical engineering and consumer-goods industries like cotton, jute, machine tools, shoe-making etc. Mass production is found in automobiles, sugar refining, refrigerators, electrical goods etc. Process production is most appropriate in chemical, petroleum, milk processing industries etc.

Thus, a comparative view of the different systems of production reveals that no one system is suitable for all types of industries and therefore each system is different in itself and must be studied with reference to the nature of industry.

# UNIT - II

# PLANT LOCATION

Product Life cycle

Aims

•Discuss the Product Lifecycle

•Discuss each stage of the PLC

•Finally be able to draw a line of profit

Product Lifecycle

•The life cycle concept may apply to a brand or to a category of a product.

•Its duration maybe as short as a few months or years, depending on the product.

•As a product progresses through the stages, changes are made to how the product is marketed.

Introduction Stage

•Most products fail at this stage?–Why?

•This is the stage in which the product is initially promoted. Public awareness is very important to the success of a product. If people don't know about the product they won't go out and buy it.

•There are two different strategies you can use to introduce your product to consumers:-Penetration-Skimming

•Penetration-

This strategy usually set the product price very high initially and then gradually lowers it over time.—This is a good strategy to use if there are few competitors for your product.— Profits are high with this strategy but there is also a great deal of risk. If people don't want to pay high prices you may lose out.

In this case you set your prices very low at the beginning and then gradually increase them. SKIMMING–This is a good strategy to use if there are a lot of competitors who control a large portion of the market.–Profits are not a concern under this strategy. The most important thing is to get you product known and worry about making money at a later time. Growth

•The Growth stage is where your product starts to grow. In this stage a very large amount of money is spent on advertising. You want to concentrate of telling the consumer how much better your product is than your competitors' products.

•What are the ways in which you could prompt a product? Growth

•If you are successful with your advertising strategy then you will see an increase in sales. Once your sales begin to increase your share of the market will stabilise.

# Maturity

• The third stage in the Product Life Cycle is the maturity stage. If your product completes the Introduction and Growth stages then it will then spend a great deal of time in the Maturity stage

.•During this stage sales grow at a very fast rate and then gradually begin to stabilise. Decline

•This is the stage in which sales of your product begin to fall. Either everyone that wants to has bought your product or new, more innovative products have been created that replace yours

.•Many companies decide to withdrawal their products from the market due to the downturn.

The only way to increase sales during this period is to cut your costs reduce your spending. Other Considerations

•Very few products follow the same cycle. Many products don't even make it through all four stages.

Some stages even bypass stages

•This is the problem with the PLC.

There is no set way for a product to go.

Therefore, every product requires a great deal of research and close supervision throughout its life. Without proper research and supervision your product will probably never get out of the first stage

*Plant* : A plant is a place, where men, materials, money, machinery etc. are brought together for manufacturing products. The objective of minimisation of cost of production can be achieved only when the plant is of the right size and at a right place where economies of all kinds in production are available. The planning for 'where' to locate the operations facilities should start from 'what' are organization's objectives, priorities, goals and the strategies required to achieve the same in the general socio-economic-techno-business-legal environment currently available and expected to be available in the long-term future. Unless the objectives and priorities of an organization are clear i.e. the general direction is clear, effective functional or composite strategies cannot be designed. And, it is these strategies of which the location design is a product.

### **Different Situations for Plant Location Decision**

- (i) To select a proper geographic region : The organizational objectives alongwith the various long-term considerations about marketing, technology, internal organizational strengths and weaknesses, region specific resources and business environment, legal-governmental environment, social environment and geographical environment suggest a suitable region for locating the operations facility.
- (ii) Selecting a specific site within the region : Once the suitable region is identified, the next problem is that of choosing the best site from an available set. Choice of a site is much less dependent on the organization's long-term strategies. It is more a question of evaluating alternative sites for their tangible and intangible costs if the operations were located there. Cost economies now figure prominently at this final stage of facilities-location problem.
- (iii) Location choice for the first time : In this case, there is no prevailing strategy to which one needs to confirm. However, the organizational strategies have to be first decided upon before embarking upon the choice of the location of the operating facility/facilities. The importance of the long-term strategies can not be over emphasized. Cost economics are always important but not at the cost of long-term business/ organizational objectives.
- *(iv) Location choice for an ongoing organization :* A new plant has to fit into multi-plant operations strategy as discussed below :
- (a) Plant Manufacturing Distinct Products or Product Lines

This strategy is necessary where the needs of technological and resource inputs

are specialized fir distinctively different for the different products/productlines. For example, a high quality precision product-line should preferably not be located along with other product-line requiring little emphasis on precision. It may not be proper to have too many contradictions such as sophisticated and old equipment, highly skilled and not so skilled personnel, delicate processes and those that could permit rough handling, all under one roof and one set of managers. Such a setting leads to much confusion regarding the required emphasis and the management policies. Product specialization may be necessary in a highly competitive market; it may also be necessary in order to fully exploit the special resource potential of a particular geographical area. Instances of product specialization could be many: A watch manufacturing unit and a machine tools unit; a textile unit and a sophisticated organic chemical unit; an injectible pharmaceuticals unit and a consumer products unit; etc. All these pairs have to be distinctively different-in technological sophistication, in process, and in the relative stress on certain aspects of management. The more decentralised these pairs are in terms of the management and in terms of their physical location, the better would be the planning and control and the utilization of the resources.

## (b) Manufacturing Plants Each supplying to a Specific Market Area

Here, each plant manufactures almost all of the company's product. This type of strategy is useful where market proximity consideration dominates the resources and technology considerations. This strategy requires a great deal of coordination from the corporate office. An extreme example of this strategy is that of soft-drinks bottling plants.

(c) Manufacturing Plants Divided According to the Product/Product Line being Manufactured; and these Special-Product Plants Located in Various Market Areas.

## (d) Plants Divided on the Basic of the Processes or Stages in Manufacturing

Each production process or stage of manufacturing may require distinctively different equipment capabilities, labour skills, technologies, and managerial policies and emphasis. Since the products of one plant feed into the other plant, this strategy requires much centralized coordination of the manufacturing activities from the corporate office who are expected to understand the various technological and resources nuances of all the plants. Sometimes such a strategy is used because of the defence/national security considerations. For instance, the Ordnance Factories in India.

## (e) Plants Emphasizing Flexibility in Adapting to Constantly Changing Product Needs

This needs much coordination between plants to meet the changing needs and at the same time ensure efficient use of the facilities and resources. The new plant or branch-facility has to fit into the organization's existing strategy, mainly because the latter has been the product of deep thinking about the long-term prospects and problems, and strengths and weaknesses for the organization as a whole.

## **Factors Affecting Plant Location Decisions**

Hardly there is any location which can be ideal or perfect. One has to strike a balance between various factors affecting plant location. Some factors are crucial in deciding the location of the plant while some other factors are less important. In taking the decision of location of plant, due regard should be given to minimisation of cost of production & distribution and maximisation of profit. The decision of plant location should be based on nine M's, namely money, material, manpower, market, motive power, management, machinery, means of communication and momentum to an early start. The following are some of the important factors which the management must carefully bear in mind in selecting an optimum site for the plant :

*Nearness to Raw Material :* It will reduce the cost of transporting raw material from the vendor's end to the plant. Especially those plants which consume raw material in bulk, or raw material is heavy weight, must be located close to the source of raw material. If the raw materials are perishable, the plant is to be located near the source of material. This is true of fruit canning industry. Sugar and paper and other industries using weight losing materials are also located near point of supply. Industries which depend for their raw materials on other industries tend to be located near such industries e.g. the petrochemicals industries are located near refineries. Similarly, Thermal Power Stations are situated near coal mines. In case the raw material are imported, the unit must be established near the port.

When a company uses a number of raw materials and their sources are at different location, the ideal site for the plant shall be a place where the transportation costs of various raw materials are the minimum.

Apart from these considerations, a promoter must view the supply of raw materials from the following angles also :

- (a) If supply of raw materials is linked with finance, it must be set up where the raw material is available at reduced or concessional rates.
- (b) Reliability and continuity of the source of supply, and
- (c) The security of means of transport.
- (ii) Nearness to Markets : It reduces the cost of transportation as well as the chances of the finished products getting damaged and spoiled in the way. Moreover a plant being near to the market can catch a big share

of the market and can render quick service to the customers. Industries producing perishable or fragile commodities are also attracted towards the market because of savings in time and transportation costs. Industrial units have a tendency to disperse if they find a new market for their products.

- (iii) Availability of Labour : Stable labour force, of right kind, of adequate size (number) and at reasonable rates with its proper attitude towards work are a few factors which govern plant location to a major extent. The purpose of the management is to face less bycotts, strikes or lockouts and to achieve lower labour cost per unit of production.
- (iv) Availability of Fuel and Power : Because of the wide spread of electric power, in most cases fuel (coal, oil etc.) has not remained a deciding factors for plant location. It is of course essential that electric power should remain available continuously, in proper quantity and at reasonable rates.
- (v) Availability of Water : Water is used for processing, as in paper and chemical industries, and is also required for drinking and sanitary purposes. Depending upon the nature of the plant, water should be available in adequate quantity and should be of proper quality (clean and pure). A chemical, fertilizer, thermal power station etc. should not be set-up at a location which IS famous for water shortage.
- (vi) Climatic Conditions : Climate conditions also influence the location decision. Some industries need special type of climate to run the unit effectively. For example, cotton industry requires a humid climate and therefore it is mainly localised at Bombay, Ahmedabad, etc. But the scientific development and new inventions have lowered down the

importance of the factor. So due to the development of artificial humidification, cotton textile industry can now be started in any region of the county. The question of climate is more important for agricultural product like tea, coffee, rubber, cotton etc. even today.

- (vii) Government Policy : Certain states give aid as loans, machinery, built up sheds etc. to attract industrialists. In planned economy, Government plays an important role on the location of industry. In India Government follows the policy of balanced regional growth of the country which is very important from the point of view of defence and social problems like slum, disparity of income & wealth and optimum use of resources. In order to implement this policy, Government offers several incentives to entrepreneurs to locate their industrial units in backward regions or no-industry regions. It offers tax concessions or loan facilities or factory sheds at cheaper rates. Sometimes Government announces certain disincentives to industries located at a certain place. Thus Government policy plays an important role in the location of industry.
- (viii) Land : The shape of the site, cost, drainage, the probability of floods, earthquakes (from the past history) etc. influence the selection of plant location.
- *(ix) Community Attitude :* Success of Industry depends very much on the attitude of local people and whether they want to work or not.
- *Security*: Considerations like law and order situation, political stability and safety also influence the location decision. No entrepreneur will like to start the industry at a place which is not safe and where there are law and order disturbances off and on.

- (xi) Transport Facilities : A lot of money is spent both in transporting the raw material and the finished goods. Depending upon the size of raw material and finished goods, a suitable method of transportation like roads, rail, water or air is selected and accordingly the plant location is decided. Transportation costs depend mainly on the weight carried and the distance to be covered. In some industries, weight of the raw material is much higher than that of finished product. e.g. in a weight losing industry like sugar manufacturing four to five tons of sugarcanes have to be carried per ton of sugar. Similarly in Iron and Steel Industry two tons of iron is required to produce one ton of pig iron. Therefore the transport costs can be saved by locating near the source of materials. In case of weight gaining industry, location near the market may result in savings in transportation costs. e.g. in soft drink the weight of finished product is higher than raw material.
- (xii) Momentum of an early start : Another factor of some importance has been the momentum of an early start. Some places got localised only because one or two units of that industry started production there. With the passage of time, these places gained importance and attracted other units of the industry. As a place gains importance, certain facilities usually beg in to develop. For example, (i) transport facilities are developed because railways and other agencies find it economical to serve that centres, (ii) specialised firms start to take up repair and maintenance job for such units, (iii) banking facilities are made available and (iv) labour possessing various skills are attracted there. These facilities further attract more industries.
- (xiii) *Personal Factors* : Personal preferences and prejudices of an entrepreneur also play an important role in the choice of location.

Economic consideration do not weight much. For instance, Mr. Ford started cars manufacturing motor in Detroit because it was his home town. It must however, be recognized that such location cannot endure unless they prove to be economical enough in the long run.

- (xiv) Communication Facilities : Every business firm requires every type of business information regarding the position of labour, market, raw materials and finished goods and this facility is available only when communication facilities are there. As communications facilities are not adequately available in rural areas, industries are very much reluctant to start their business there.
- (*xv*) Other Considerations : There are certain other considerations that influence the location decisions which are :
  - (a) Presence of related Industry
  - (b) Existence of hospitals, marketing centres, schools, banks, post office, clubs etc.
  - (c) Local bye-laws, taxes, building ordinances etc.
  - (*d*) Facility for expansion
  - (e) New enterprise owned or operated by a single group of companies should be so located that its work can be integrated with the work of the associated establishments.
  - (f) Industries like nuclear power stations, processes explosive in nature, chemical process likely to pollute the atmosphere should be located in remote areas.
  - (g) Historical factors etc.

## UNIT: III

# PLANT LAYOUT

## **MEANING OF PLANT LAYOUT**

Plant layout means the disposition of the various facilities (equipments, materials, manpower etc.) within the area of the site selected. Plant layout begins with the design of the factory building and goes up to the location and movement of work. All the facilities like equipments, raw materials, machinery, tools, fixtures, workers etc. are given a proper place. In the words of James Lundy, "It identically involves the allocation of space and the arrangement of equipment in such a manner that overall costs are minimised". According to Mo Naughton Waynel, "A good layout results in conforts, convenience, appearance, safety and profits. A poor layout results in congestion, waste, frustration and inefficiency".

Plant layout is very complex in nature as it involves concepts relating to such fields as engineering, architecture, economics and business administration. Since a plant layout, when properly designed, encompasses all production' and service facilities and provides for the most effective utilization of men, with materials and machines constituting the process, is a master blue print for coordinating all operations.

## **Objective of a Good Plant Layout**

The principal objective of a proper plant layout is to maximize the production

at the minimum of the costs. This objective should be kept in mind while

designing a layout for a new plant as well as while making the necessary changes in the existing layout in response to changes in management policies and processes and techniques of production. Besides, it must satisfy the needs of all people associated with the production system, i.e. workers, supervisors and managers.

If a layout is to fulfil this goal, it should be planned with the following clear objectives in mind :

- There is the proper utilization of cubic space (Le. length, width and height). Maximum use of volume available should be made. For example, conveyors can be run above head height and used as moving work in progress or tools and equipments can be suspended from the ceiling. The principle is particularly true in stores where goods can be stored at considerable heights without inconvenience.
- i) Waiting time of the semi-finished products is minimised.
- iii) Working conditions are safer, better (well ventilated rooms etc.) and improved.
- Material handling and transportation is minimised and efficiently controlled. For this, one has to consider the movement distances between different work areas as well as the number of times such movements occur per unit period of time.
- v) The movements made by the workers are minimised.
- vi) Suitable spaces are allocated to production centres.

- vii) Plant maintenance is simpler.
- viii) There is increased flexibility for changes in product design and for future expansion. It must be capable of incorporating, without major changes, new equipment to meet technological requirements or to eliminate waste.
- ix) A good layout permits materials to move through the plant at the desired speed with the lowest cost.
- x) There is increased productivity and better product quality with reduced capital cost.
- xi) Boosting up employee morale by providing employee comforts and satisfaction.
- xii) The workers should be so arranged that there is no difficulty in supervision, coordination and control. There should be no 'hiding-places' into which goods can be mislaid. Goods raw materials and ready stocks
   must be readily observable at all times. It will reduce the pilferage of material and labour.

It should be noted here that the above stated objectives of plant layout are laudable in themselves, it is often difficult to reconcile all of them in a practical situation. And as such, the highest level of skill and judgement are required to be exercised. For this, close association between the entrepreneurs and experienced engineers is a must.

## **Types of Plant Layout**

There are three basic types of plant layout : (i) Functional or process layout,

(ii) product or line layout, (iii) stationary layout. However the choice of one or the other type of layout depends upon the machines and techniques used in the production.

(a) Process Layout : It is also known as functional layout and is characterised by keeping similar machines or similar operations at one location (place). In other words, separate departments are established for each specialised operation of production and machines relating to that functions are assembled there. For example, all lathe machines will be at one place, all milling machines at another and so on. This type of layout is generally employed for industries engaged in job order production and non-standardised products. The process layout may be illustrated in the diagram given below :

Reciving	Services		Shipping
	Milling	Surface	Packaging
	Deptt	Deptt.	Finishing
	l	Assembling	inspection
OFFICES			

Advantages :

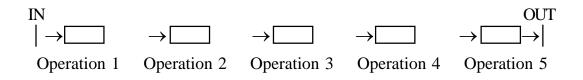
i) Wide flexibility exists as regards allotment of work to equipments and workers. The production capacity is not arranged in rigid sequence and fixed rate capacity with line balancing. Alteration or change in sequence of operations can easily be made as and when required without upsetting the existing plant layout plan.

- i) Better quality product, because the supervisors and workers attend to one type of machines and operations.
- ii) Variety of jobs, coming as different job orders make the work more interesting for workers.
- iv) Workers in one section are not affected by the nature of operations carried out in another section. e.g. a lathe operator is not affected by the rays of welding as the two sections are quite separate.
- V) Like product layout, the breakdown of one machine does not interrupt the entire production flow.
- vi) This type of layout requires lesser financial investment in machines and equipment because general purpose machines, which are usually of low costs, are used and duplication of machine is avoided. Moreover, general purpose machines do not depreciate or become obsolete as rapidly as specialised machines. It results in lower investment in machines.
- vii) Under process layout, better and efficient supervision is possible because of specialisation in operation.

Disadvantages :

- Automatic material handling is extremely difficult because fixed material handling equipment like conveyor belt cannot be possible to use.
- ii) Completion of same product takes more time.
- iii) Raw material has to travel larger distances for getting processed to finished goods. This increases material handling and the associated costs.

- iv) It is not possible to implement the group incentive schemes on the basis of quantity of the products manufacturing.
- v) This type of layout requires more floor space than the product layout because a distinct department established for each operation.
- (vi) Compared to line layout inventory investments are usually higher in case of process layout. It increases the need of working capital in the form of inventory.
- (vii) Under process layout, cost of supervision is high because (i) the number of employees per supervisor is less that result in reduced supervisory span of control, and (ii) the work is checked after each operation.
- (b) Product Layout : It is also known as line (type) layout. It implies that various operations on a product are performed in a sequence and the machines are placed along the product flow line i.e. machines are arranged in the sequence in which a given product will be operated upon. This type of layout is preferred for continuous production i.e. involving a continuous flow of in-process material towards the finished product stage. The fig. given below shows a product type of layout :



#### Advantages :

- i) Automatic material handling, lesser material handling movements, time and cost.
- Product completes in lesser time. Since materials are fed at one end of the layout and finished product is collected at the other end, there is no transportation of raw materials backward and forward. It shortens the manufacturing time because it does not require any time consuming interval transportation till the completion of the process of production. Line balancing may eliminate idle capacity.
- iii) Smooth and continuous flow of work. This plan ensures steady flow of production with economy because bottlenecks or stoppage of work at different points of production is got eliminated or avoided due to proper arrangement of machines in sequence.
- iv) Less in-process Inventory. The semi-finished product or work-inprogress is the minimum and negligible under this type of layout because the process of production is direct and uninterrupted.
- v) Effective quality control with reduced inspection points. It does not require frequent changes in machine set-up. Since production process is integrated and continuous, defective practice can easily be discovered and segregated. This makes inspection easy and economical.
- vi) Maximum use of space due to straight production flow and reduced need of interim storing.

## Disadvantages :

- i) Since the specific product determines the layout, a change in product involves major changes in layout and thus the layout flexibility is considerably reduced.
- The pace or rate of working depends upon the output rate of the slowest machine. This involves excessive idle time for other machines if the production line is not adequately balanced.
- iii) Machines being scattered along the line, more machines of each type have to be purchased for helping a few as stand by, because if one machine in the line fails, it may lead to shut down of the complete production line.
- iv) It is difficult to increase production beyond the capacities of the production lines.
- As the entire production is the result of the joint efforts of all operations in the line, it is difficult to implement individual incentive schemes.
- vi) Since there are no separate departments for various types of work, supervision is also difficult.
- Vii) Under this system, labour cost is high because (a) absenteeism may create certain problems because every worker is specialist in his own work or he specialises on a particular machine. In order to avoid the bottleneck, surplus workers who are generalists and can be fitted on a number of machines will have to be employed; (b) monotony is another problem with the workers. By doing the work of repetitive nature along assembly line, they feel bore (c) as machines play the dominant role

in production under this system, workers have no opportunity to demonstrate their talent; (d) noise, vibrations, temperature, moisture, gas etc. may cause health hazards. In this way, labour costs are high.

It is now quite clear from the above discussion that both the systems have their own merits and demerits. Advantages of one type of layout are generally the disadvantages of other type. Thus with a view to securing the advantage of both the systems a combined layout may be designed.

#### (c) Static Product Layout or Project Layout or Stationary Layout

The manufacturing operations require the movements of men, machines, and materials, in the product layout and process layout generally the machines are fixed installations and the operators are static in terms of their specified work stations. It is only the materials which move from operation to operation for the purpose of processing. But where the product is large in size and heavy in weight, it tends to be static e.g. ship building. In such a production system, the product remains static and men and machines move performing the operations on the product.

Advantages of stationary Layout : The advantages of this type of layout are as under :

- Flexible : This layout is fully flexible and is capable of absorbing any sort of change in product and process. The project can be completed according to the needs of the customers and as per their specification.
- Lower labour cost : People are drawn from functional departments. They move back to their respective departments as soon as the work is over. This is economical, if a number of orders are at hand and each

one is in a different stage of progress. Besides, one or two workers can be assigned to a project from start to finish. Thus it reduces labour cost.

- 3. Saving in time : The sequence of operations can be changed if some materials do not arrive or if some people are absent. Since the job assignment is so long, different sets of people operate simultaneously on the same assignment doing different operations.
- *Other benefits*: (i) It requires less floor space because machines and equipment are in moving position and there is no need of fixing them.
  (ii) This arrangement is most suitable way of assembling large and heavy products.

**Disadvantages of stationary layout :** The disadvantages of this type of layout are :

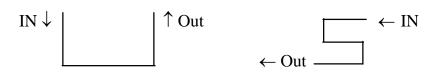
- *Higher capital investment :* Compared to product or process layout, capital investment is higher in this type of layout. Since a number of assignments are taken, investment in materials, men and machines is made at a higher cost.
- (ii) Unsuitability : This type of layout is not suitable for manufacturing or assembling small products in large quantities. It is suitable only in case where the product is big or the assembling process is complex.

## **Factors influencing Plant Layout**

The following are some important factors which influence the planning of effective layout to a significant degree.

- 1. Nature of the product : The nature of product to be manufactured will significantly affect the layout of the plant. Stationary layout will be most suitable for heavy products while line layout will be best for the manufacture of light products because small and light products can be moved from one machine to another very easily and, therefore, more attention can be paid to machine locations and handling of materials.
- Volume of Production : Volume of production and the standardisation of the product also affect the type of layout. If standardised commodities are to be manufactured on large scale, line type of layout may be adopted. If production is made on the order of the customers, the functional layout is better to be adopted.
- 3. Basic managerial policies and decisions : The type of layout depends very much on the decisions and policies of the management to be followed in producing a commodity with regard to size of plant, kind and quality of the product; scope for expansion to be provided for, the extent to which the plant is to be integrated, amount of stocks to be carried at any time, the kind of employee facilities to be provided etc.
- 4. *Nature of plant location :* The size, shape and topography of the site at which plant is located will naturally affect the type of layout to be followed in view of the maximum utilisation of space available. For example, if a site is near the railway line the arrangement of general layout for receiving and shipping and for the best flow of production in and out the plant may be made by the side of railway line. If space is narrow and the production process is lengthy, the layout of plant may

be arranged on the land surface in the following manner :



5. *Type of industry process :* This is one of the most important factors influencing the choice of type of plant layout. Generally the types of layout particularly the arrangement of machines and work centres and the location of workmen varies according to the nature of the industry to which the plant belongs. For the purpose of layout, industry may be classified into two broad categories :

(i) intermittent and (ii) continuous. Intermittent type of industries are those which manufacture different components or different machines. Such industries may manufacture the parts, when required according to the market needs. Examples of such industries are shipbuilding plants. In this type of industry functional layout may be the best. The second type of industry in 'continuous' industry. In this type of industry raw materials are fed at one end and the finished goods are received at another end. A continuous industry may either be analytical or synthetical. As analytical industry breaks up the raw material into several parts during the course of production process or changes its form, e.g. oil and sugar refineries. A synthetic industry, on the other hand mixes the two or more materials to manufacture one product alongwith the process of production or assembles several parts to get finished product. Cement and automobile industries are examples of such industry. Line layout is more suitable in continuous process industries.

- 6. Types of methods of production : Layout plans may be different according to the method of production proposed to be adopted. Any of the following three methods may be adopted for production (i) Job order production, (ii) batch production, and (iii) Mass Production. Under job production goods are produced according to the orders of the customers and therefore, specifications vary from customer to customer and the production cannot be standardised. The machines and equipment can be arranged in a manner to suit the need of all types of customers. Batch production carries the production of goods in batches or groups at intervals. In this type of manufacturing the product is standardised and production is made generally in anticipation of sales. In such cases functional or process layout may be adopted. In case of mass production of standardised goods, line layout is most suitable form of plant layout.
- 7. *Nature of machines :* Nature of machines and equipment also affects the layout of plant. If machines are heavy in weight or creates noisy atmosphere, stationary layout may reasonably be adopted. Heavy machines are generally fixed on the ground floor. Ample space should be provided for complicated machines to avoid accidents.
- 8. *Climate :* Sometimes, temperature, illumination and air are the deciding factors in deciding the location of machines and their establishments. For example, in lantern manufacturing industry, the spray painting room is built along the factory wall to ensure the required temperature control and air expulsion and then the process of spray painting may be undertaken.
- 9. *Nature of Materials :* Design and specifications of materials, physical and chemical properties of materials, quantity and quality of materials

and combination of materials are probably the most important factors to be considered in planning a layout. So, materials storage and materials handling should be given due consideration. For materials storage factors such as rate of consumption of raw materials, space, volume and weight of raw materials, floor load capacity, ceiling height method of storing should be given special consideration. This will affect the space and the efficiency of the production process in the plant. It will facilitate economic production goods and prompt materials flow and a soundly conceived materials handling system.

- 10. Type of machine and equipment : Machines and equipment may be either general purpose or special purpose. In addition certain tools are used. The requirements of each machine and equipment are quite different in terms of their space, speed and material handling process and these factors should be given proper consideration while choosing out a particular type of layout. It should also be considered that each machine and equipment is used to its fullest capacity because machines involve a huge investment. For instance, under product layout, certain machines may not be used to their full capacity so care should be taken to make full use of the capacity of the machine and equipment.
- 11. Human factor and working conditions : Man is the most important factor of production and therefore special consideration for their safety and comforts should be given while planning a layout, specific safety items like obstruction-free floor, workers not exposed to hazards, exit etc. should be provided for. The layout should also provide for the comforts to the workers such as provision of rest rooms, drinking water, lavatory and other services etc. Sufficient space is also to be provided

for free movement of workers. For this, provisions of Factories Act should be followed strictly.

12. Characteristics of the building : Shape of building, covered and open area, number of storeys, facilities of elevators; parking area, storing place and so on also influence the layout plan. In most of the cases where building is hired, layout is to be adjusted within the space available in the building. Although miner modifications may be done to suit the needs of the plant and equipment. But if new building is to be constructed, proper care should be given to construct it according to the layout plan drawn by experts. Special type of construction is needed to accommodate huge or technical or complex or sophisticated machines and equipment.

It is clear from the above description that several factors are considered while choosing out a plan for plant layout because they affect the production and its cost to a great extent.

#### **Costs Associated With Plant Layout**

The costs associated with a decision on plant layout are :

- (i) Cost of movement of materials from one work area to another.
- (ii) Cost of space.
- (iii) Cost of production delay, if any, which are indirect costs.
- (iv) Cost of spoilage of materials, if any, when the materials are stacked or stored in conditions which deteriorate the quality of the material.
- (v) Cost of labour dissatisfaction and health risks.

(vi) Cost of changes required, if the operational conditions change in the future. This is a long-term cost.

A good layout should minimize all these costs put together.

#### **Techniques of Plant Layout**

In designing or improving the plan of plant layout, certain techniques or tools are developed and are in common use today. The techniques or tools are as follows :

- *i)* Charts and Diagrams : In order to achieve work simplification, production engineers make use of several charts and diagrams for summarising and analysing production process and procedures. These include :
- (a) Operation Process chart : It subdivides the process into its separate operations and inspections. When a variety of parts and products are manufactured which follow different parts across several floor areas, an operation process chart may be necessary for the important material items or products. The flow lines on the chart indicate the sequence of all operations in the manufacturing cycle.
- (b) Flow process chart : This chart is a graphic summary of all the activities taking place on the production floor of an existing plant. By preparing this type of a chart, it can be found out as to where operations can be eliminated, rearranged, combined, simplified or sub-divided for greater economy. This chart will also identity inflexible processes which cannot be adapted to the output of redesigned models or related outputs.

(c) Process flow diagram : The diagram is both supplement and substitute of process flow chart. It helps in tracing the movement of material on a floor plan or layout drawing. A diagram may be drawn to scale on the original floor plan to show the movement of work. It is a good technique to show long material hauls and backtracking of present layouts, thereby indicating how the present layout may be improved. The flow of several standard products can be shown by coloured lines.

This diagram can be used to analyse the effectiveness of the arrangement of plant activities, the location of specific machines, and the allocation of space. It shows how a more logical arrangement and economical flow of work can be devised.

- (2) Machine data card : This card provides full information necessary for the placement and layout of equipment. The cards are prepared separately for each machines. The information generally given on these cards include facts about the machine such as capacity of the machine, space occupied, power requirements, handling devices required and dimensions.
- (3) Templates : Template is the drawing of a machine or tool cut out from the sheet of paper. The area occupied by a machine is shown by cutting to scale. The plant layout engineer prepares a floor plan on the basis of relevant information made available to him. Templates representing machines, tools, conveyors, furnaces, ovens, inspection stations, tanks, storages, bins, trucks etc. are then laid out on the floor plan according to the sequence or groupings indicated on the operation process chart and the overall layout plan prepared by the engineers and helps in trying out at possible alternative arrangements. The template technique is an

important technique because : (i) It eliminates unnecessary handlings, (ii) Minimised backtracking of materials, (iii) It make the mechanical handling possible, (iv) It provides a visual picture of the proposed or existing plan of layout at one place, (v) It offer flexibility to meet future changes in production requirements.

(4) Scale models : Though two-dimensional templates are now in extensive use in the field of layout engineering but it is not of much use to executives who cannot understand and manipulate them. One important drawback of template technique is that it leaves the volume, depth, height and clearances of machines to imagination of the reader of the drawing. These drawbacks of template technique have been removed through the development of miniature scale models of machinery and equipment cast in metal.

With scale models, it has now become possible to move tiny figures of men and machines around in miniature factors. The miniature machines and models of material handling equipment are placed in a miniature plant and moved about like pawn on a chessboard.

(5) *Layout drawings* : Completed layouts are generally represented by drawings of the plant showing walls columns, stairways, machines and other equipment, storage areas and office areas.

The above techniques and tools are used for the planning of layout for the new plant.

## **Construction of Plant Building**

For effective and efficient operation of the plant, design of the building is one of the main considerations. The building housing the plant should be designed

in such a way that it can meet the requirements of the concern's operations and its layout. According to James Lundy, "An ideal plant building is one which is built to house the most efficient layout that can be provided for the process involved, yet which is architecturally ultra active and of such a standard shape and design as most flexible in its use and expensive units construction."

The layout may be said to be efficient if it is housed in a building that ensures comfort and health of workers engaged on the plant with reference to heat, light, humidity, circulation of air etc. and on the other hand, it protects the plant and equipment and materials from weather.

There are several factors which are to be considered in constructing a new building for housing the plant. These are :

- (i) Adaptability : The building structure should be adaptable fully to the needs and requirements of the plant. In the beginning, most of the enterprises carry their business in rented building which is generally not suitable to the needs and special requirements of the industries with the obvious reason that landlord constructs the building to suit average conditions of a manufacturing unit and they cannot be persuaded to make the necessary changes affecting the flexibility. As to the degree of adaptability, it may be needed that buildings are more easily adapted to fit the needs of the continuous process than to those of any other.
- (ii) Provision for additions and extensions : In designing and constructing a new factory building, care must be taken to provide for additions and extensions which may arise to meet the necessary and peculiar needs in due course of time. There must be every possibility to add new units without disturbing the existing manufacturing system. Kimball and

Kimball has rightly suggested that "an ideal building plan is one built on some 'unit' system like a sectional book case, so that additional units can be added at any time without disturbing the manufacturing system and organisation". As a general rule extension can be made most conveniently at right angles to the direction of flow of work.

(iii) Number of storeys : Another important decision while designing new plant building is to consider the number of storeys to be built, Le., whether the building should be single-storeyed or multi-storeyed. The choice between single and multi-storeys depends obviously on various factors such as nature of the product, proposed layout, value of land, the cost of construction. Before taking a decision regarding number of storeys, the management should bear in mind the comparative advantages and disadvantages of one storey and many storeys.

# QUALITY CONTROL

## Introduction

Quality is some prescribed or desired characteristics present in raw material, semi-finished or finished items. It is a relative term and is generally used with reference to the end use of the product viz. fitness for purpose, degree of preference, degree of excellence, fulfillment of the promises made to the customer, quality of design, etc.

In every manufacturing organization there are always some standard specifications laid down either by the producer for the consumer and it is important that the finished product meet established specifications. A good quality item is one which conform to the specifications. Producer is responsible for the production and marketing of his product. His fundamental objective is to manufacture the product of desired quality in the most economical manner with minimum risk of being rejected by the consumer. Products superior or inferior than the specifications are not acceptable to the producer. Because the superior products will need more expenditure and the inferior ones will not be acceptable to the consumer. In both situations there will be a loss to the producer.

Similarly, consumer always wants to purchase the goods of desired quality. When consumer knows that he is getting goods of desired specifications, he buys the product with confidence and the market for the product expands. But every manufacturing process is a repetitive process depending both on controllable and uncontrollable factors. Due to this there is bound to be some deviations in the quality of the product. This deviation in the quality of the product can be due to internal as well as external factors of the system viz. machines, material, etc. Thus there is always a necessity that the deviations in the quality of the product should be discovered and corrected.

**Quality Control :** The process of verification or correction in the quality of the product when the deviations in the quality are found to be more than expected is called quality control.

According to A. Y. Feigarbaum, "Quality-control is an effective system for integrating the quality development, quality maintenance and quality improvement efforts of the various groups in an organization, so as to enable production of goods and services at the most economical levels which allow full customer satisfaction".

## **OBJECTS OF QUALITY CONTROL :**

The fundamental purpose of Quality Control is to maintain the quality standard of the manufactured product at an optimum cost. However some of the characteristics of quality control objectives can be listed as :

- (i) assessment of quality standards at different stages of the production process i.e. at the stages of raw materials, in process products ad final product;
- to recommend for the remedial or corrective action when the process goes out of control;

- to suggest suitable improvements in the quality of the product, if any, without affecting the cost of production. This may lead to increase in the demand of the product as the product become more acceptable to consumer;
- (iv) quality control operations introduce quality consciousness in the organization and generates confidence, goodwill and reputation for the manufacturer; and
- (v) reliability regarding the quality of the product is improved and there is reduction in cost through reduction of the losses due to defects.

## **QUALITY MANAGEMENT**

Quality assessment is a probe of the level of quality being achieved. Quality Control starts with quality assessment, and includes action taken to do away with unacceptable quality. A typical QC programme is based on periodic inspection, later followed by feedback of results, and the adjustments made where found necessary. Quality Assurance is quality control, but with an emphasis on quality in the design of the products, processes and jobs and in the selection of personnel and higher training. Total Quality Control (TQC) refers to a total commitment to quality in all its aspects, to commitment of quality in all functional areas of work and makes use of behavioural techniques like QC's (quality circles), zero defect programmes etc.

Quality assurance is a modem day concept. SQC-Statistical Quality Control came on the scene in 1924. Quality Circles (QC's) are very popular these days. QC is a group of employees whose task is to identify problems, formulate solutions, and present their results to management with suggestions for

implementation. Just recently, we had an-international convention of Quality Circle Forum - an organization devoted to this cause - in India.

## **QUALITY ORGANIZATION :**

Quality is not only the concern of the manufacturing department. Quality is everyone's business. Each department has to contribute to quality. Quality is built into the product at the product concept stage and is ubiquitous all throughout its life. Poor quality can occur because of organizational problems anywhere, or even outside the organization. Top management's commitment to quality is a proper beginning. Quality improvement is to be viewed as a positive effort. Continuous training is thus a key to Quality Control. Quality function can be organised in several alternative methods, keeping the above principle in mind.

#### **CONTROL OF QUALITY :**

Today, in the modern era of industrialisation, products are being produced on a large scale to take advantage of mass scale production. Things like tooth brushes, tooth-pastes screws, nuts, bolts, cloth, sugar etc. are produced in huge quantities everyday. But one screw is not exactly the same as another in all respects. There are bound to be some variations in the size or composition of a product. For example, if screws of length 1.5cm are produced, some screws will be slightly longer than 1.5cm.,. say 1.59 cm., or 1.6 cm. etc. and some screws wit) be slightly smaller than 1.5 cm, say 1.49 or 1.4 cm. etc. Variations within certain limits are tolerable, as they are unavoidable, but if they are too large, the product becomes useless. Maintaining the quality of a product means keeping its size and composition within the tolerance limits (upper and lower). **Cause of variation :** The factors which cause variations in the size or composition of a product can be classified into two classes :

- (i) Chance variation, and
- (ii) Assignable cause of variation

Chance variation arises due to a large number of factors which are out of everybody's control. These chance causes of variation can neither be discerned nor removed. Chance causes arise from so many very small sources that even if

a few were found and something done about them, the overall effect would' be negligible. These types of variations may take place due to a slight variation in the electric current supplied to the machine, or a slight variation in the machine.

Assignable causes of variations are disturbances that can enter the system undetected until large penalties are paid for poor quality of production that has occurred. For example, there may be variations due to negligence of the operator or due to disturbance in the process or some faults of a machine. Variations caused by these factors are generally high and are intolerable. When such causes are present quality of a product is lost and we say that the process is out of control.

**Functions of Quality Control:** The functions of quality control include the following:

 To see that the product or service is designed in such a way so that it meets customers' specifications. It is the function of design and engineering division.

- (ii) To maintain discipline amongst the employees and to boost their morale : The quality of a product in a particular unit also depends on the people working in that unit and therefore sincere efforts should be made to raise or atleast to maintain the level of discipline and morale.
- (iii) To see that the materials, parts, components, tools, equipment etc. of standard quality only are purchased and used. Use of substandard materials, parts, tools etc. results in more score or defective products. Moreover, it increases the cost of production. If a material worth Rs. 50 is inspected before is sent for further processing, it saves Rs. 500 at the final stage, because the cost of labour and overheads spent on the same during the production cycle is saved, if it is found at the initial stage that the material is defective.
- (iv) To make the employees quality conscious by fixing their responsibility at various stages of production : A particular employee can be held responsible for a certain defect, if the stage of defect is identified. A worker may have worked with full responsibility but there may be a fault in a machine also. Therefore the responsibility of a defect found out afterwards must be determined very carefully.
- (v) To reduce the proportion of scrap, waste and spoilage during the process: The causes for all these three during the process should be studied carefully and the points or stages of such losses should be identified, so that corrective action can be taken to reduce the losses arising out of scrap, waste and spoilage.

Today, according to JUSE's Junji Noguchi, quality control in Japan has six principal features :

## **Company-wide Quality Control :**

All parts of a firm cooperate to control quality, which has been broadened in meaning to include productivity and efficiency. Companies assist supplies to achieve necessary QC levels.

## **QC** Audit :

Top management examines QC effectiveness in the firm,' its affiliates or suppliers, JUSE and other organisations conduct external audits, as with the Demiong Prize competition.

## **Education and Training :**

Most major companies hold regular in-house QC courses that are required for all personnel from the Board of Directors downwards, as well as selective specialized classes. JUSE offers programmes for management and workers.

## **QC Circles :**

Small voluntary groups undertake work-related projects to improve quality.

## **Application of Statistical Methods :**

Workers, management and engineers communicate and solve production and QC problems with such statistical tools as pareto charts, cause and effect diagrams, check sheets, satisfaction, scatter diagrams and Shewari control charts.

#### Nationwide QC Activities :

Annually there are regional and national conferences held for management and workers so that QC problems common to one or more industries can be explored and a solution found.

## **CONTROL OF QUALITY STAGES :**

On the basis of the study of quality control functions, we can say that to control the quality of a product, the quality is required to be controlled at various stages of production i.e. (i) at a design stage, (ii) at a. purchasing stage, (iii) at a production stage and (iv) after a product is sold (product-support services).

(i) **Control at design stage :** Design and engineering department determines design/specifications/standards for raw materials, components, parts, tools, equipment, processes or methods of production etc. The information regarding quality and quantity of products required by the customers to satisfy their needs is provided by market research or sales department, which is being transformed into the product specifications. Product specifications or design should be based on the needs of the costumers; otherwise it will prove to be useless, even if it is outstanding. An error or a fault at this stage affects the quality of the final product adversely and the cost of production may also increase due to more scrap or spoilage or defective material.

(ii) Control at Purchasing stage : The responsibility for the procurement of materials, components, parts, tools, equipment etc. of standard specifications, in a required quantity at a reasonable price rests with the purchase department. Efficient procurement gives better results. The 'quality of the final product depends on the efficiency shown in procurement. It does not mean that the materials, parts, components etc., procured must be of the best quality because

the best quality will cost more and a customer prefers that product, out of so many available, which he considers best for the money he is willing to spend.

Thus cost is also to be considered, while procuring materials, parts, components etc. Sometimes, the suppliers do not supply materials, parts, components, tools etc. as per the specifications and delivery program, even though they are capable of doing so. Therefore, the suppliers should be selected after proper evaluation and after considering their reliability. Moreover, the quality control system or equipment of the suppliers should also be checked to determine their ability to supply quality materials regularly in required quantity.

Quality control people should see that strict control is exercised at the purchasing stage and storage facilities are proper.

(iii) Control at production stage (during production process) : Production department is responsible for the production of quality products as per the specifications. determined by the design and engineering department. Now during the production operations, materials, parts, components, etc. are converted into finished products, which must be fit for the intended use. The quality of a product is affected by the manufacturing processes, tools and equipment and also testing and measuring instruments and methods used. The manufacturing processes or methods must be faultless and carefully designed. The equipment and tools for production as well as instruments for testing and measuring should be maintained properly and carefully and checked periodically to assure the quality of the final product. Measuring and testing instruments of standard and well known manufacturers should only be used to maintain great accuracy. Instruments with precision, accuracy and sensitivity should be used. Employees should be trained properly to use such instruments. (iv) Control at delivery and after-sales-service stage : Careful handling, proper storage and systematic packing save the products from rain, dust, sunlight, temperature etc. and maintain the quality of the products. A product, which leaves the factory in a good condition may get spoiled or damaged due to careless handling or improper storage and packing. If the customers on receipt of the products, find them in damaged conditions due to poor packing or for the other reasons, they get dissatisfied with the company. Complaints from the customers should be entertained promptly. It is very important to analyse and study the complaints data to find out major reasons of complaints. On the basis of such analysis proper corrective action can be taken.

## METHODS USED TO ASSURE OR TO CONTROL THE QUALITY :

Quality of a product can be assured or controlled by :

- **1. Inspection method** 100% inspection or a sample inspection.
- 2. Statistical Quality Control Method :

#### **Inspection :**

Inspection is the process of examining an object for identification or checking it for verification of quality and quantity in any of its characteristics. It is an important tool for ascertaining and controlling the quality of product In the words of Alford and Batty, "Inspection is the art of applying tests, preferably by the aid of measuring appliances to observe whether a given item or product is within the specified limits of variability or not. "According to Sprigel and Lansburg, "Inspection is the process of measuring the qualities of a. product or services in terms of .established standards". The standards can be in terms of strength, hardness, shape, etc. The purpose of inspection is to see that items are produced within the specified limits of variability. Inspection in its broadest sense is the art of comparing materials, product, or performances with established standards. By means of inspection one can take a decision to accept or reject certain item. The items are accepted if these conform with the given specifications otherwise rejected.

**Functions of Inspection :** The following are some of the important functions of inspection :

- (i) Maintenance of specified standards of the quality of products.
- (ii) Devising means for conducting inspection at lower cost.
- (iii) Segregating spoilt work which may be salvaged by re-operation.
- (iv) Maintaining inspection equipment in good condition.
- (v) Detection of defects at source to reduce scraps and defective work.
- (vi) Furnishing advice to operators when production difficulties arise.
- (vii) Reporting source of manufacturing troubles to management.

**Objectives of inspection:** Fundamental objectives of inspection are:

- to safeguard the quality of the finished products by comparing raw materials, workmanship and final product with some set standards. It prevents further work being done on semi-finished product already detected as spoiled;
- (ii) the defective "items are located and the factors responsible for this discrepancy in the quality of the product are then identified to take corrective measures. This results in enhancing the prestige and confidence of the organization in the eyes of the consumer;

- (iii) the reduction in the risk and possibility of items not accepted by consumer saves the producer as well as the consumer from loses if any and also reduces the cost of production; and
- (iv) to detect sources of weakness and trouble in the finished product and thus check the work of designers.

Essential steps for inspection : There are five main steps in inspection :

- (i) Characteristics about which the quality of the items is to be inspected should be carefully established.
- (ii) A decision regarding when and where the inspection should take place is to be taken.
- (iii) To find that how many items are to be inspected i.e. 100% or sampling inspection. Here the level of accuracy desired and the nature of the production process are taken into consideration.
- (iv) The sampling scheme for the selection of items from the lots should be selected.
- (v) Specification limits for the acceptance and rejection of items should be formulated.

Where to inspect? Inspection may take place right in the processing area or at a separate inspection station. The choice of location depends on the process flows and on the problems of scheduling the inspection function which must be treated as yet another operation in the total process. The first line of defence is the worker who can avoid making defects. Then come in inspectors who are usually trained separately from the workers to obtain benefits of specialisation. They are taught to use gauges, test instruments, micrometers and procedures at which they become increasingly proficient. Some items inspection tools cannot be placed in the production line. Then the work may have to leave the normal flow to got to an inspection station. During a production process there are many stages where inspection can be done. The choice depends mainly on the convenience of the organization as well as its approach towards the maintenance of the products quality. In general, inspection can be carried out at following locations :

- (i) Items can be Inspected either at the vendor's place or at the purchaser's premises.
- (ii) Semi-finished items are inspected during the production process.
- (iii) Inspection of finished products.
- (iv) Post-sales quality evaluation.

## **Purchaser or Vendor place inspection :**

Here the inspection is carried out mainly to ascertain the quality of raw material. The quality of the finished goods in general depends on the quality of raw materials and proper precaution at this stage will minimise the chances of rejection at later stages. Here 100% inspection is done to ensure that raw-material supplied is in accordance with the specifications laid down in purchase order.

It is always said that prevention is better than cure. Verification of quality standards in the beginning ensures interrupted production schedule because in the case of observing some substandard material at a later stage may result a delay in the supply of fresh material and thus a breakdown or stoppage in. production process may happen. The outcome is idle machines and labour. This type of inspection strategy also provides a sound basis for negotiating regarding quality of the raw material with the supplier.

#### **In-Process Inspection :**

In this era of automation, in-process inspection has become an important and inevitable activity of the production strategy. Producing the items up to mark is the first objective of every organization. To accomplish this goal the defective items, if any, should be located as quickly as possible, so .that the remedial steps are taken to avoid scrapping of future products. The in-process inspection can be classified as :

- (i) Trail run inspection
- (ii) First-off inspection
- (iii) Inspection by self control
- (iv) Decentralised/floor/patrolling inspection.
- (v) Centralised or crib inspection.

(i) **Trail run inspection :** Here the tool/machine is checked against its drawing and specification before commencement of operation. A trail run .is made with a single piece. If piece conforms with specifications then the production is allowed to be carried on otherwise remedial measures are taken.

(ii) First-off inspection : The items produced in the first production run are inspected and examined with respect to specifications thoroughly and carefully. The method is concerning with checking the setup of the machine. Here the reasons for discrepancy in actual and specified standards are located and corrected. This inspection reduces the chances of scrap at later stages when the production is in full swing.

(iii) **Inspection by self control :** This kind of inspection is done mainly by the operators, controlling the operations at different levels of the production process. The operators are conversant with the desired quality specifications

and they are vested with the responsibility to check the process against the laid standards from time to time during the course of their work. This approach is based on the well known concept that catching a defect after it has occurred is poor second best. Here the remedial step can be taken at once and thus reduces the chances of scrap. Secondly operator's time is utilized more efficiently.

The only drawback of the method is that as the same person being-responsible for operation as well as inspection, the chances of human bias are likely to be more. To avoid this provision of inspection by some independent person should also be made.

(iv) **Decentralised/floor Inspection :** Here the semi-finished goods are inspected either on the machines or in the production line. The possibility of handling the items is considerably reduced and the discrepancy or defects if any are located immediately.

(v) Centralised or crib inspection : Under this scheme there can be single inspection unit for the whole plant or each section can have an inspection unit to inspect the items produced by its unit. The items are shifted to the inspection units for necessary inspection. The inspection staff in such situation is Likely to be more experienced and skilled in their work Also the department can use more sophisticated and reliable instruments and techniques to measure the quality of the items. Thus centralised inspection is likely to be more reliable and accurate. But in this case there are more chances of material handling and there may be some situations e.g. large size or heavy items where shifting of items may not be simple and lead to other complications.

The basic idea is centralised inspection is separation of inspection from manufacturing. Generally the inspection cribs are placed parallel with flow of

work through machines in the shop.

Advantages of centralised inspection are :

- (i) There is accurate counting of good and bad items.
- (ii) No chance of collusion between production men and inspectors.
- (iii) Machine sites are free from work awaiting inspection giving operators more freedom for movement.
- (iv) Priorities of inspection may be planned according to loads on the production department.
- (v) More sophisticated instruments for inspection can be used.

#### Disadvantages :

- (i) Errors are not revealed quickly.
- (ii) Requires more materials handling.
- (iii) May result in bottlenecks due to delay in inspection of items.
- (iv) There may be larger work in process inventory.
- (v) Defects of a job are not known before it is completed. Thus remedial steps cannot be timely taken on the spot.

Thus the choice of centralised or decentralised inspection strategy depends on the nature of the product, volume of the work, quality consciousness of the enterprise, and the production process. The main purpose of inspection is to locate the defect as soon as it occurs and to see that it is not repeated in future operations. Moreover the quality control operations are to be performed and planned economically. In some cases a combination of centralised and decentralised inspection policy is also pursued.

#### **Final Inspection :**

The finished products are inspected and tested to verify the quality standards. The items found to be defective are not marketed. Thus only items of desired specification goes into the hands of consumer. Naturally there are more chances of scrap in this method of inspection as the rejected items cannot be corrected at this stage or it may be quite expensive to do so. But this type of inspection provides valuable information and guidelines about the comparison of different process, assessment of various imposition procedures and the evaluation of defective work etc. Here Producer risk is more and consumer risk is minimised.

#### **Post-sales Quality Evaluation :**

There is always a possibility that any item approved in terms of its quality standards may not render satisfactory and reliable service to the customer. There can be regular complaints about this from the consumer or sometimes the consumer may insist to return or ask for replacement of the item during the guarantee period. In such cases the items rejected by the consumers should be thoroughly inspected to locate the reasons for defects and suggestions should be made for necessary improvements. This can be done by providing after sales service to the customer.

#### **STATISTICAL QUALITY CONTROL :**

**Introduction :** Statistical quality control, abbreviated as S.Q.C. is one of the most important applications of the statistical techniques in industry. These techniques are based on the theory of probability and sampling and are being extensively used in almost all industries such as aircraft, armament, automobile,

textile, plastic, rubber, petroleum, electrical equipment, telephones, transportation, chemical, medicine and so on. In fact it is impossible to think of any industrial field where statistical techniques are not used.

The basic problem in any production process is not the quantity of the product but the quality of the product. The producer is basically interested to see that the product is of acceptable quality, i.e., it conforms to certain prescribed standards or specifications. For successful marketing of the product, it is imperative that the end products must conform to the standards or expectations laid down by the customers. Statistical Quality Control (S.Q.C.) aims at achieving this target by keeping the various steps of the process (from the arrival of the materials through each of their processing to the final delivery of goods) within control. In nutshell the principles of quality control by statistical techniques cover almost all aspects of production, viz., quality of materials, quality of manpower's, quality of machines and quality of management.

#### Uses of SQC :

Statistical Quality Control is a very important technique which is used to assess the causes of variation in the quality of the manufactured product. It enables us to determine whether the quality standards are being met without inspecting every unit produced in the process. It primarily aims at the isolation of the change and assignable causes of variation and consequently helps in the detection, identification and elimination of the assignable causes of erratic fluctuations whenever they are present. A production process is said to be in a state of statistical control if it is operating in the presence of chance causes only and is free from assignable causes of variation.


#### **Process and Product Control :**

As already stated the main objective in any production process is to control and maintain a satisfactory quality level for its product. In other words, it should be ensured that the product conforms to specified quality standards, i.e., it should not contain a large number of defective items. This is termed as *'process control'* and is achieved through the technique of 'Control Charts' pioneered by W.A. Shewhart in 1924. On the other hand, by product control we mean controlling the quality of the product by critical examination at strategic points and this is achieved through *'Sampling Inspection Plans'* pioneered by Dodge and Roming. Product control aims at guaranting a certain quality level to the consumer regardless of what quality level is being maintained by the producer. In other words, it attempts to ensure that the product marked for sale does not contain a large number of defective items.

#### **Control Charts :**

One of the most important tools of production management and the control of quality in the manufactured product is the 'Control Chart' technique. Based on the theory of probability and sampling, it enables us to detect the presence of assignable causes or erratic variations in the process. These causes are then identified and eliminated and the process is established and controlled at desired performances. As already pointed out, a process in statistical control implies that there are no apparent chaotic and assignable causes of variation and it will remain in control provided the conditions of manufacture remain same. Such a process does not call for any corrective action on the part of the management because the entire variation in the product is due to chance causes which are beyond the control of human hand. The control charts provide us a very simple but powerful graphic method of finding if a process is in statistical control or not. Its construction is based on plotting  $3\sigma$  limits and a sequence of suitable sample statistics, e.g. mean (x), range (R), standard deviation (s), fraction defective (p), etc., computed from independent samples drawn at random from the product of the process. These sample points depict the frequency and extent of variations from specified standards. Any sample point going outside  $3-\sigma$  control limits is an indication of the lack of statistical control, i.e., presence of some assignable causes of variation, which must be traced, identified and eliminated. A typical control chart consists of the following 3 horizontal lines : together with a number of sample points as exhibited in the fig. 10.1.

- (i) Upper Control Limit (UCL),
- (ii) Lower control Limit (LCL), and
- (iii) Central Line (CL),







## UNIT - IV

## MATERIALS MANAGEMENT

## **Definition**

It is concerned with planning, organizing and controlling the flow of materials from their initial purchase through internal operations to the service point through distribution.

### OR

Material management is a scientific technique, concerned with Planning, Organizing &Control of flow of materials, from their initial purchase to destination.

## AIM OF MATERIAL MANAGEMENT

To get

- 1. The Right quality
- 2. Right quantity of supplies
- 3. At the Right time
- 4. At the Right place
- 5. For the Right cost

### PURPOSE OF MATERIAL MANAGEMENT

- To gain economy in purchasing
- To satisfy the demand during period of replenishment
- To carry reserve stock to avoid stock out

- To stabilize fluctuations in consumption
- To provide reasonable level of client services

#### Objective of material management Primary

- Right price
- High turnover
- Low procurement
- & storage cost
- Continuity of supply
- Consistency in quality
- Good supplier relations
- Development of personnel
- Good information system

#### **Secondary**

- Forecasting
- Inter-departmental harmony
- Product improvement
- Standardization
- Make or buy decision
- New materials & products
- Favorable reciprocal relationships

#### **Economy in material management**

- Containing the costs
- Instilling efficiency in all activities

(83)

#### **Basic principles of material management**

1. Effective management & supervision

It depends on managerial functions of

- Planning
- Organizing
- Staffing
- Directing
- Controlling
- Reporting
- Budgeting
  - 2. Sound purchasing methods
  - 3.Skillful & hard poised negotiations
  - 4.Effective purchase system
  - 5.Should be simple
  - 6.Must not increase other costs
  - 7.Simple inventory control programme

#### **Functional areas of material management**

- **1.** Purchasing
- 2. Central service supply
- 3. Central stores
- 4. The print shops
- 5. The pharmacy
- 6. Dietary

## UNIT -V

## **ABC Method of Inventory Control?**

It has become an indispensable part of a business and the ABC analysis is widely used for unfinished good, manufactured products, spare parts, components, finished items and assembly items.

This method of management divides the items into three categories A, B and C; where A is the most important item and C the least valuable.

#### the need for prioritizing inventory?

#### Item A:

In the ABC model of inventory control, items categorized under A are goods that register the highest value in terms of annual consumption. It is interesting to note that the top 70 to 80 percent of the yearly consumption value of the company comes from only about 10 to 20 percent of the total inventory items. Hence, it is crucial to prioritize these items.

#### Item B:

These are items that have a medium consumption value. These amount to about 30 percent of the total inventory in a company which accounts for about 15 to 20 percent of annual consumption value.

#### Item C:

The items placed in this category have the lowest consumption value and account for less than 5 percent of the annual consumption value that comes from about 50 percent of the total inventory items.

Note: The annual consumption value is calculated by the formula:

#### (Annual demand) × (item cost per unit)

## the policies governing the ABC method of inventory management?

The idea behind using the ABC analysis is to leverage the imbalances of sales. This means that each item must be given the appropriate amount of weight depending on their class:

#### Item A:

a) These are subjected to strict inventory control and are given highly secured areas in terms of storage

b) These goods have a better forecast for sales

c) These are also the items that require frequent reorders on a daily or a weekly basis

d) They are kept as a priority item and efforts are made to avoid unavailability or stock-out of these items

#### Item B:

a) These items are not as important as items under section A or as trivial as items categorized under C

b) The important thing to note is that since these items lie in between A and C, they are monitored for potential inclusion towards category A or in a contrary situation towards category C

#### Item C:

a) These items are manufactured less often and follow the policy of having only one of its item on hand or in some cases they are reordered when a purchase is actually made

b) Since these are low demand goods with a comparatively higher risk of cost in terms of excessive inventory, it is an ideal situation for these items to stock-out after each purchase

c) The questions managers find themselves dealing with when it comes to items in category C is not how many units to keep in stock but rather whether it is even needed to have to these items in store at all

## uses of ABC Analysis?

The ABC analysis is widely used in supply chain management and stock checking and inventory system and is implemented as a cycle counting system. It is most important for companies that seek to bring down their working capital and carrying costs.

This done by analysing the inventory that is in excess stock and those that are obsolete by making way for items that are readily sold. This helps avoid keeping the working capital available for use rather than keeping it tied up in unhealthy inventory.

When a company is better able to check its stock and maintain control over the high-value goods it helps them to keep track of the value of the assets that are being held at a time. It also brings order to the reordering process and ensures that those items are in stock to meet the demands.

The items that fall under the C category are those that slow-moving and need not be reordered with the same frequency as item A or item B. When you put the goods into these three categories, it is helpful for both the wholesalers and the distributors to identify the items that need to be stocked and those that can be replaced.

# Advantages of implementing the ABC method of inventory control?

i) This method helps businesses to maintain control over the costly items which have large amounts of capital invested in them

ii) It provides a method to the madness of keeping track of all the inventory. Not only does it reduce unnecessary staff expenses but more importantly it ensures optimum levels of stock is maintained at all times

iii) The ABC method makes sure that the stock turnover ratio is maintained at a comparatively higher level through a systematic control of inventories

iv) The storage expenses are cut down considerably with this tool

v) There is provision to have enough C category stocks to be maintained without compromising on the more important items

## disadvantages of using the ABC analysis?

i) For this method to work and render successful results, there must be proper standardization in place for materials in the store

ii) It requires a good system of coding of materials already in operation for this analysis to work

iii) Since this analysis takes into consideration the monetary value of the items, it ignores other factors that may be more important for your business. Hence, this distinction is vital

## ISO CERTIFICATION PROCESS

**1.** Top Management must take a firm decision to implement Quality Management System based On ISO 9001:2008 standards

2. Top Management must allocate proper resources to implement the above Decision
•Management Representative and Core Team to" prepare, implement, maintain & improve"the Quality System

•Time requirement of minimum 5 hours per day (of core team) for initial three months tillachieving ISO Certification & afterwards at-least one to two hours per week•Financial Resources (Fees / charges for Trainings, documentation / consultancy and ISOCertification / audit charges.

3. Form a core team comprising minimum two employees (one senior & one junior) from eachDepartment and appoint one member of core team as a Management Representative (MR – ISOcoordinator) to co-ordinate all ISO 9000 related Activities (Which is mandatory as perISO Standard)4. Establish a Training Plan. Awareness Training for all employees (as it is a team Work and all Employees are partof Quality Management System).

•Documentation training for core team &

•Internal Auditors training, to at-least three to four members of core team.

5.Implement training plan / Conduct in-house (within your company) training seminars

•Awareness Training for all employees &

•Documentation training for core team

.6.Review the Existing Business Systems in your organization in comparison with ISO 9001Requirements (Gap analysis exercise)

7. Formulate Quality Policy [Guiding document] and Quality Objectives [functional / departmentalTargets / goals]

8. Formulate Six Mandatory Quality Procedures required by ISO 9001:2008 standard.

9. Formulate other Quality Procedures (QP), process flow charts (QFC), departmental work Instructions (WI) & other documents required to conduct the company operations and Complete the "Quality Manual".

10.Implement the Newly established "Quality Management System" from a planned / fixed date

11.Arrange for "Internal Quality Auditors Training" to at-least three to four members of CoreTeam (Develop Self Assessment Capability)

12.Conduct first Internal Quality Audit. (After a gap of at-least 30 days from the date ofImplementation of system)

13. Make Application for certification to Certification Body (Submit Manuals for Approval(Documentation review / audit Pay Initial Certification charges to Certification Body At-leastone month in advance)

14. Conduct first Management Review Meeting and then call Certification Body for ConductingOn-site audit of your Quality System

15. Initial Audit / Assessment by Certification Body and receiving "Recommendation Letter" (like a Provisional certificate) at the time of closing meeting (if CB feels that Yourorganizations QMS Is conforming to ISO 9001 requirements)

16. Receive original Certificate from Certification Body

#### **Benefits of ISO Certification**

- It's all about being more efficient, saving costs and making everyone happier.
- Happier customers. ...
- Happier staff. ...
- Efficiency and Productivity. ...
- ISO 9001 certification (for Quality) ...
- **ISO** 14001 **certification**(for the Environment) ...
- ISO 45001 certification (for Health & Safety) ...
- ISO 27001 certification (for Information Security)

## **Benefits of ISO Certification**

(to ISO 9001, ISO 14001, ISO 27001, ISO 45001)

As an ISO certification body, it's not really our job to extol the benefits of working to internationally recognised management system standards. By the time you find us you're normally convinced it's the right thing for your organisation. We're here to help you verify that you're working to the standards by auditing you and presenting you with a certificate to demonstrate that. All with a friendly service at very competitive prices. But so as to not sidestep the issue, what're the benefits of certification/registration or whatever you would like to call it?

## It's all about being more efficient, saving costs and making everyone happier.

#### Happier customers

You'll provide a better quality and more efficient service. By building trust and enhancing your reputation, certification can often open up new business avenues.

#### Happier staff

They'll have a clearer understanding of what is required of them and how to meet those requirements. And how what they do contributes to the overall success of the organisation.

#### Efficiency and Productivity

You'll be clear about what needs doing and who does what. Consistent processes will avoid duplication, quickly identify problems and ways to solve them. It will also help you identify relevant legislation and ensure you comply with it.

(89)

There are many benefits associated with each individual standard too. We'll just briefly share a few with you.

#### ISO 9001 certification (for Quality)

This is the basis for most management systems. Consequently, its main benefits have been identified with the general benefits referred to earlier. It'll also help you continually assess and improve what you do and result in fewer returned products and complaints about your services.

#### ISO 14001 certification(for the Environment)

Is a systematic way to discover and control the effects your company has on the environment. It'll help you detect ways to minimise waste and dispose of it more effectively as well as learning how to use energy more efficiently. ISO 14001 verifies that you comply with current legislation and makes insurance cover more accessible.

#### ISO 45001 certification (for Health & Safety)

Will make you more confident about meeting the requirements of Health & Safety legislation. The setting of targets through a Health and Safety policy, together with the ongoing measurement against it, also ensures a process of continual improvement. Downtime due to incidents and ill health will be reduced.

#### ISO 27001 certification (for Information Security)

Demonstrates that you've addressed, implemented and controlled the security of all the important information you need to run your business. It'll help you safeguard your valuable data and intellectual property and avoid the financial penalties and losses associated with data breaches. This provides comfort to your customers, employees, trading partners and stakeholders – in the knowledge that your management information and systems are secure.